#### **Lecture 2: Basic Conservation Laws**

Type of motion	Horizontal scale (m)	)					
Molecular mean free path	$10^{-7}$ $10^{-2} - 10^{-1}$		Tynical	1000000			
Minute turbulent eddies		Scale	Typical size				Head
Small eddies	$10^{-1} - 1$	Global					waves
Dust devils	1-10	Global	5000 km				Long- waves in the wester -lies
Gusts	$10 - 10^2$						Weather
Tornadoes	102	Synoptic	2000				map
Cumulonimbus clouds	103	scare	km			H	Tropical High and
Fronts, squall lines	$10^4 - 10^5$				Thunder-	Land/Sea breeze	storms Low Pressure
Hurricanes	105	Mesoscale	20 km		storms	Mountain /valley breeze Chinook	areas Weather
Synoptic cyclones	106		KIII		Tornadoes Water-	breeze	Fronts
Planetary waves	107	Microscale	2 m	Small Turbulent eddies	spouts Dust devils	wind Santa Ana wind	
				Seconds	Minutes	Hours	Days
				minutes	hours	days LIFE SPAN	a week or more

- · Conservation of Momentum
- Conservation of Mass
- Conservation of Energy
- Scaling Analysis



#### Apply the Law to a Rotating Coordinate

- For most applications in meteorology it is desirable to refer the motion to a reference frame rotating with the earth.
- Transformation of the momentum equation to a rotating coordinate system requires a relationship between the total derivative of a vector in an inertial reference frame and the corresponding total derivative in a rotating system.

$$\frac{D_a \mathbf{U}_a}{Dt} \quad - ? \quad \rightarrow \quad \frac{D\mathbf{U}}{Dt}$$
The acceleration following the motion in an inertial coordinate

The acceleration following the motion in a rotating coordinate

$$\frac{\mathbf{ESS227}}{\mathbf{Prof. Jin-Vi Vin}}$$

#### **Conservation Law of Momentum**

$$\frac{D_a \mathbf{U}_a}{Dt} = \sum \mathbf{F}$$
 ....Newton's 2<sup>nd</sup> Law of Momentum

 $\mathbf{U}_a$ = absolute velocity viewed in an inertial system

 $\frac{D_a \mathbf{U}_a}{Dt}$  = rate of change of *Ua* following the motion in an inertial system

 The conservation law for momentum (Newton's second law of motion) relates the rate of change of the absolute momentum following the motion in an inertial reference frame to the sum of the forces acting on the fluid.



ESS227 Prof. Jin-Yi Yu

#### **Total Derivative in a Rotating Coordinate**

$$\mathbf{A} = \mathbf{i}' A_x' + \mathbf{j}' A_y' + \mathbf{k}' A_z' \quad \text{(in an inertial coordinate)}$$

$$\mathbf{A} = \mathbf{i} A_x + \mathbf{j} A_y + \mathbf{k} A_z \quad \text{(in a coordinate with an angular velocity } \mathbf{Ω})$$

$$\frac{D_a \mathbf{A}}{Dt} = \mathbf{i}' \frac{DA'_x}{Dt} + \mathbf{j}' \frac{DA'_y}{Dt} + \mathbf{k}' \frac{DA'_z}{Dt}$$

$$= \mathbf{i} \frac{DA_x}{Dt} + \mathbf{j} \frac{DA_y}{Dt} + \mathbf{k} \frac{DA_z}{Dt} + \frac{D_a \mathbf{i}}{Dt} A_x + \frac{D_a \mathbf{j}}{Dt} A_y + \frac{D_a \mathbf{k}}{Dt} A_z$$

Change of vector A in the rotating coordinate

Change of the rotating coordinate view from the inertial coordinate



#### Newton's 2<sup>nd</sup> Law in a Rotating Frame

$$\frac{D_a \mathbf{U}_a}{Dt} = \sum \mathbf{F}$$

$$\text{using} \begin{bmatrix} \frac{D_a \mathbf{U}_a}{Dt} = \frac{D \mathbf{U}_a}{Dt} + \mathbf{\Omega} \times \mathbf{U}_a & & \text{covert acceleration from an inertial} \\ \mathbf{U}_a = \mathbf{U} + \mathbf{\Omega} \times \mathbf{r} & \text{absolute velocity of an object on the rotating} \end{bmatrix}$$

earth is equal to its velocity relative to the earth plus the velocity due to the rotation of the earth

[Here 
$$\mathbf{\Omega} \times (\mathbf{\Omega} \times \mathbf{r}) = \mathbf{\Omega} \times (\mathbf{\Omega} \times \mathbf{R}) = -\Omega^2 \mathbf{R}$$
 ]

$$\frac{D_a \mathbf{U}_a}{Dt} = \frac{D\mathbf{U}}{Dt} + 2\mathbf{\Omega} \times \mathbf{U} - \mathbf{\Omega}^2 \mathbf{R}$$

Coriolis force



Centrifugal force ESS227
Prof. Jin-Yi Yu

#### **Momentum Conservation in a Rotating Frame**

$$\frac{D_a \mathbf{U}_a}{Dt} = \sum_{\mathbf{F}} \mathbf{F} = \text{pressure gradient force + true gravity + viscous force}$$

$$= \frac{1}{\rho} \nabla_p + \mathbf{g}^* + \mathbf{F}_r$$

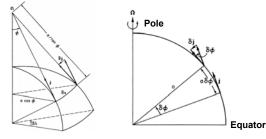
Because 
$$\frac{D_a \mathbf{U}_a}{Dt} = \frac{D\mathbf{U}}{Dt} + 2\mathbf{\Omega} \times \mathbf{U} - \mathbf{\Omega}^2 \mathbf{R}$$

$$\Rightarrow \boxed{ \frac{D\mathbf{U}}{Dt} = -2\mathbf{\Omega} \times \mathbf{U} - \frac{1}{\rho} \mathbf{\nabla}_P + \mathbf{g} + \mathbf{F}_r } \quad \text{on a rotating coordinate}$$

Here, g = apparent gravity =  $(g^* + \Omega^2 R)$ 



#### **Momentum Equation on a Spherical Coordinate**



$$\mathbf{U} \equiv \mathbf{i}u + \mathbf{j}v + \mathbf{k}w$$

$$/Dt = a\cos\phi \ D\lambda/Dt \equiv r\cos\phi \ \frac{D}{dt}$$

$$u \equiv Dx/Dt = a\cos\phi \ D\lambda/Dt \equiv r\cos\phi \ \frac{D\lambda}{Dt},$$
  
$$v \equiv Dy/Dt = a \ D\phi/Dt \equiv r\frac{D\phi}{Dt},$$

$$w \equiv \frac{Dz}{Dt}$$



# Rate of Change of *U*

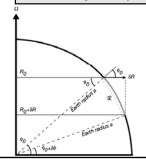
$$\frac{D\mathbf{U}}{Dt} = \mathbf{i}\frac{Du}{Dt} + \mathbf{j}\frac{Dv}{Dt} + \mathbf{k}\frac{Dw}{Dt} + u\frac{D\mathbf{i}}{Dt} + v\frac{D\mathbf{j}}{Dt} + w\frac{D\mathbf{k}}{Dt}$$

$$\frac{D\mathbf{i}}{Dt} = u\frac{\partial\mathbf{i}}{\partial x} = \frac{u}{a\cos\phi}(\mathbf{j}\sin\phi - \mathbf{k}\cos\phi)$$

$$\frac{\delta\mathbf{i}}{\delta x}$$

# **Coriolis Force (for n-s motion)**

Suppose that an object of unit mass, initially at latitude φ moving zonally at speed u. relative to the surface of the earth, is displaced in latitude or in altitude by an impulsive force. As the object is displaced it will conserve its angular momentum in the absence of a torque in the east-west direction. Because the distance R to the axis of rotation changes for a displacement in latitude or altitude, the absolute angular velocity (  $\Omega + u/R$ ) must change if the object is to conserve its absolute angular momentum. Here  $\Omega$  is the angular speed of rotation of the earth. Because  $\Omega$  is constant, the relative zonal velocity must change. *Thus, the object* behaves as though a zonally directed deflection force were acting on it.



$$\left(\Omega + \frac{u}{R}\right)R^2 = \left(\Omega + \frac{u + \delta u}{R + \delta R}\right)(R + \delta R)^2$$

⇒  $\delta u = -2\Omega \delta R - \frac{u}{R} \delta R$  (neglecting higher-orders)

$$\Rightarrow \left(\frac{Du}{Dt}\right) = \left(2\Omega\sin\phi + \frac{u}{a}\tan\phi\right)\frac{Dy}{Dt} = 2\Omega v\sin\phi + \frac{uv}{a}\tan\phi$$

$$\left(\frac{Du}{Dt}\right) = -\left(2\Omega\cos\phi + \frac{u}{a}\right)\frac{Dz}{Dt} = -2\Omega w\cos\phi - \frac{uw}{a}$$

#### **Momentum Eq. on Spherical Coordinate**

$$\frac{D\mathbf{U}}{Dt} = -2\mathbf{\Omega} \times \mathbf{U} - \frac{1}{\rho} \nabla p + \mathbf{g} + \mathbf{F}_r$$

$$\bullet \frac{D\mathbf{U}}{Dt} = \left(\frac{Du}{Dt} - \frac{uv\tan\phi}{a} + \frac{uw}{a}\right)\mathbf{i} + \left(\frac{Dv}{Dt} + \frac{u^2\tan\phi}{a} + \frac{vw}{a}\right)\mathbf{j} + \left(\frac{Dw}{Dt} - \frac{u^2 + v^2}{a}\right)\mathbf{k}$$

$$\bullet -2\mathbf{\Omega} \times \mathbf{U} = -2\Omega \begin{vmatrix} \mathbf{i} & \mathbf{j} & \mathbf{k} \\ 0 & \cos \phi & \sin \phi \\ u & v & w \end{vmatrix}$$

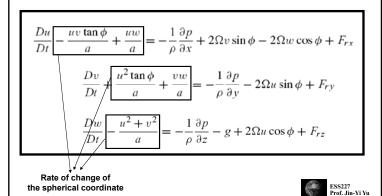
= 
$$-(2\Omega w \cos \phi - 2\Omega v \sin \phi) \mathbf{i} - 2\Omega u \sin \phi \mathbf{j} + 2\Omega u \cos \phi \mathbf{k}$$

$$\bullet \nabla p = \mathbf{i} \frac{\partial p}{\partial x} + \mathbf{j} \frac{\partial p}{\partial y} + \mathbf{k} \frac{\partial p}{\partial z}$$

- $\bullet g = -g k$
- $\bullet \mathbf{F}_r = \mathbf{i} F_{rx} + \mathbf{j} F_{ry} + \mathbf{k} F_{rz}$




#### Momentum Eq. on Spherical Coordinate



# **Scaling Analysis**

- Scale analysis, or scaling, is a convenient technique for estimating the magnitudes of various terms in the governing equations for a particular type of motion.
- In scaling, typical expected values of the following quantities are specified:
  - (1) magnitudes of the field variables;
  - (2) amplitudes of fluctuations in the field variables;
  - (3) the characteristic length, depth, and time scales on which these fluctuations occur.
- These typical values are then used to compare the magnitudes of various terms in the governing equations.





#### **Scaling for Synoptic-Scale Motion**

- The complete set of the momentum equations describe all scales of atmospheric motions.
- → We need to simplify the equation for synoptic-scale motions.
- → We need to use the following characteristic scales of the field variables for mid-latitude synoptic systems:

 $U\sim 10\,\mathrm{m~s^{-1}}$  horizontal velocity scale  $W\sim 1\,\mathrm{cm~s^{-1}}$  vertical velocity scale  $L\sim 10^6\,\mathrm{m}$  length scale  $[\sim 1/(2\pi)$  wavelength]  $H\sim 10^4\,\mathrm{m}$  depth scale  $\delta P/\rho\sim 10^3\,\mathrm{m^2~s^{-2}}$  horizontal pressure fluctuation scale  $L/U\sim 10^5\,\mathrm{s}$  time scale



ESS227 Prof. Jin-Yi Yu

#### **Pressure Gradients**

- Pressure Gradients
  - The pressure gradient force initiates movement of atmospheric mass, wind, from areas of higher to areas of lower pressure
- · Horizontal Pressure Gradients
  - Typically only small gradients exist across large spatial scales (1mb/100km)
  - Smaller scale weather features, such as hurricanes and tornadoes, display larger pressure gradients across small areas (1mb/6km)
- · Vertical Pressure Gradients
  - Average vertical pressure gradients are usually greater than extreme examples of horizontal pressure gradients as pressure always decreases with altitude (1mb/10m)



#### **Scaling Results for the Horizontal Momentum Equations**

	A	В	С	D	Е	F	G
x - Eq.	<u>Du</u> Dt	$-2\Omega v \sin \phi$			$-\frac{uv\tan\phi}{a}$	$=-\frac{1}{\rho}\frac{\partial p}{\partial x}$	$+F_{rx}$
x - Eq. y - Eq.	$\frac{Dv}{Dt}$	$+2\Omega u \sin \phi$		$+\frac{vw}{a}$	$+\frac{u^2\tan\phi}{a}$	$=-\frac{1}{\rho}\frac{\partial p}{\partial y}$	$+F_{ry}$ $\frac{vU}{H^2}$ $10^{-12}$
Scales (m s <sup>-2</sup> )	$U^2/L$	$f_0U$ $10^{-3}$	$f_0W$ $10^{-6}$	$\frac{UW}{a}$	$\frac{U^2}{a}$	$\frac{\delta P}{\rho L}$ $10^{-3}$	$\frac{vU}{H^2}$
(m s <sup>-2</sup> )	10-4	10-3	$10^{-6}$	10-8	10-5	10-3	10-12



#### Geostrophic Approximation, Balance, Wind

Scaling for mid-latitude synoptic-scale motion

$$-fv \approx -\frac{1}{\rho} \frac{\partial p}{\partial x}; \qquad fu \approx -\frac{1}{\rho} \frac{\partial p}{\partial y}$$

$$\boxed{ \mathbf{V}_g \equiv \mathbf{k} \times \frac{1}{\rho f} \mathbf{\nabla} p } \quad \text{Geostrophic wind}$$

• The fact that the horizontal flow is in approximate geostrophic balance is helpful for diagnostic analysis.



# **Rossby Number**

$$R_0 \equiv U/(f_0L)$$

- Rossby number is a non-dimensional measure of the magnitude of the acceleration compared to the Coriolis force:
- The smaller the Rossby number, the better the geostrophic balance can be used  $(U^2/L)/(f_0U)$
- Rossby number measure the relative importnace of the inertial term and the Coriolis term.
- This number is about O(0.1) for Synoptic weather and about O(1) for ocean.

  ESS227
  Prof. Jin-Vi Via

#### **Weather Prediction**

$$\frac{Du}{Dt} = fv - \frac{1}{\rho} \frac{\partial p}{\partial x} = f\left(v - v_g\right)$$

$$\frac{Dv}{Dt} = -fu - \frac{1}{\rho} \frac{\partial p}{\partial y} = -f\left(u - u_g\right)$$

- In order to obtain prediction equations, it is necessary to retain the acceleration term in the momentum equations.
- The geostrophic balance make the weather prognosis (prediction) difficult because acceleration is given by the small difference between two large terms.
- A small error in measurement of either velocity or pressure gradient will lead to very large errors in estimating the acceleration.

#### Scaling Analysis for Vertical Momentum Eq.

$$\frac{Dw}{Dt} - \frac{u^2 + v^2}{a} = -\frac{1}{\rho} \frac{\partial p}{\partial z} - g + 2\Omega u \cos \phi + F_{rz}$$
 Hydrostatic Balance

$$\frac{1}{\rho_0} \frac{dp_0}{dz} \equiv -g$$



# **Hydrostatic Balance**

z - Eq.	Dw/Dt	$-2\Omega u\cos\phi$	$-(u^2+v^2)/a$	$= -\rho^{-1}\partial p/\partial z$	-g	$+F_{rz}$
Scales	UW/L	$f_0U$	$U^2/a$	$P_0/(\rho H)$	g	$vWH^{-2}$
$_{ m m\ s}^{-2}$	10-7	10-3	10-5	10	10	10-15

- The acceleration term is several orders smaller than the hydrostatic balance terms.
- → Therefore, for synoptic scale motions, vertical accelerations are negligible and the vertical velocity cannot be determined from the vertical momentum equation.



#### **Vertical Motions**

- For synoptic-scale motions, the vertical velocity component is typically of the order of a few centimeters per second. Routine meteorological soundings, however, only give the wind speed to an accuracy of about a meter per second.
- Thus, in general the vertical velocity is not measured directly but must be inferred from the fields that are measured directly.
- Two commonly used methods for inferring the vertical motion field are (1) the *kinematic method*, based on the equation of continuity, and (2) the adiabatic method, based on the thermodynamic energy equation.



ESS227 Prof. Jin-Yi Yu

# **Primitive Equations**

$$\frac{du}{dt} - fv = -\frac{\partial \varPhi}{\partial x}$$
 (1) zonal momentum equation 
$$\frac{dv}{dt} + fu = -\frac{\partial \varPhi}{\partial y}$$
 (2) meridional momentum equation 
$$\frac{dp}{dz} = -\rho g$$
 (3) hydrostatic equation 
$$\frac{\partial u}{\partial x} + \frac{\partial v}{\partial y} + \frac{\partial \varpi}{\partial p} = 0$$
 (4) continuity equation

$$c_p \frac{dT}{dt} - \alpha \frac{dp}{dt} = Q$$
 (5) thermodynamic energy equation

$$p = \rho RT$$

(6) equation of state



ESS227 Prof. Jin-Yi Yu

# The Kinematic Method

· We can integrate the continuity equation in the vertical to get the vertical velocity.

$$\left(\frac{\partial u}{\partial x} + \frac{\partial v}{\partial v}\right)_{n} + \frac{\partial \omega}{\partial p} = 0$$

$$\Rightarrow \quad \omega(p) = \omega(p_{s}) - \int_{p_{s}}^{p} \left(\frac{\partial u}{\partial x} + \frac{\partial v}{\partial y}\right)_{p} dp$$

- We use the information of horizontal divergence to infer the vertical velocity. However, for midlatitude weather, the horizontal divergence is due primarily to the small departures of the wind from geostrophic balance. A 10% error in evaluating one of the wind components can easily cause the estimated divergence to be in error by 100%.
- For this reason, the continuity equation method is not recommended for estimating the vertical motion field from observed horizontal winds.



#### The Adiabatic Method

• The adiabatic method is not so sensitive to errors in the measured horizontal velocities, is based on the thermodynamic energy equation.

$$\left(\frac{\partial T}{\partial t} + u \frac{\partial T}{\partial x} + v \frac{\partial T}{\partial y}\right) - S_p \omega = \frac{J}{c_p}$$



#### **Conservation of Mass**

 The mathematical relationship that expresses conservation of mass for a fluid is called the *continuity equation*.

$$\frac{\partial \rho}{\partial t} + \nabla \cdot (\rho \mathbf{U}) = 0$$

(mass divergence form)

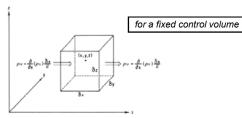
$$\frac{1}{\rho} \frac{D\rho}{Dt} + \nabla \cdot \mathbf{U} = 0$$

(velocity divergence form)



ESS227 Prof. Jin-Yi Yu

#### Mass Divergence Form (Eulerian View)



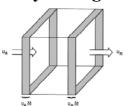
- · Net rate of mass inflow through the sides = Rate of mass accumulation within the volume
- Net flow through the δv• δ z surface)

$$\left[\rho u - \frac{\partial}{\partial x}(\rho u)\frac{\delta x}{2}\right]\delta y\delta z - \left[\rho u + \frac{\partial}{\partial x}(\rho u)\frac{\delta x}{2}\right]\delta y\delta z = -\frac{\partial}{\partial x}(\rho u)\delta x\delta y\delta z$$

- Net flow from all three directions =  $-\left[\frac{\partial}{\partial x}(\rho u) + \frac{\partial}{\partial y}(\rho v) + \frac{\partial}{\partial z}(\rho w)\right]\delta x \delta y \delta z$  Rate of mass accumulatio  $\frac{\partial \rho}{\partial x} \delta x \delta y \delta z$
- Mass conservation <sup>∂ρ</sup>/<sub>Ωx</sub> + ▼ (ρU) = 0



#### **Velocity Divergence Form (Lagragian View)**



$$\delta u = u_B - u_A = D(x + \delta x)/Dt - Dx/Dt$$
  
 $\delta u = D(\delta x)/Dt$ 

• Following a control volume of a fixed mass (δ M), the amount of mass is

$$\frac{1}{\delta M}\frac{D}{Dt}(\delta M) = \frac{1}{\rho\delta V}\frac{D}{Dt}(\rho\delta V) = \frac{1}{\rho}\frac{D\rho}{Dt} + \frac{1}{\delta V}\frac{D}{Dt}(\delta V) = 0$$

•  $\frac{1}{\delta V} \frac{D}{Dt} (\delta V) = \frac{1}{\delta x} \frac{D}{Dt} (\delta x) + \frac{1}{\delta y} \frac{D}{Dt} (\delta y) + \frac{1}{\delta z} \frac{D}{Dt} (\delta z)$  and  $\begin{cases} \delta u = D(\delta x) / Dt \\ \delta v = D(\delta x) / Dt \\ \delta w = D(\delta z) / D. \end{cases}$ 

$$\begin{cases}
\delta u = D(\delta x)/Dt \\
\delta v = D(\delta y)/Dt \\
\delta w = D(\delta z)/D.
\end{cases}$$

$$\lim_{\delta x, \delta y, \delta z \to 0} \left[ \frac{1}{\delta V} \frac{D}{Dt} (\delta V) \right] = \frac{\partial u}{\partial x} + \frac{\partial v}{\partial y} + \frac{\partial w}{\partial z} = \nabla \cdot \mathbf{U}$$





ESS227 Prof. Jin-Yi Yu

#### Scaling Analysis of Continuity Eq.

$$\frac{1}{\rho} \frac{D\rho}{Dt} + \nabla \cdot \mathbf{U} = 0$$

$$\xrightarrow{\rho_0} \left( \frac{\partial \rho'}{\partial t} + \mathbf{U} \cdot \nabla \rho' \right) + \frac{w}{\rho_0} \frac{d\rho_0}{dz} + \nabla \cdot \mathbf{U} \approx 0$$

$$A \qquad B \qquad C$$

where  $\rho'$  designates the local deviation of density from its horizontally averaged value,  $\rho_0$  (z). For synoptic scale motions  $\rho'/\rho_0\sim 10^{-2}$ 

$$\textbf{Term A} \implies \frac{1}{\rho_0} \left( \frac{\partial \rho'}{\partial t} + \mathbf{U} \bullet \boldsymbol{\nabla} \rho' \right) \sim \frac{\rho'}{\rho_0} \frac{U}{L} \approx 10^{-7} \mathrm{s}^{-1}$$

Term B 
$$\Rightarrow \frac{w}{\rho_0} \frac{d\rho_0}{dz} \sim \frac{W}{H} \approx 10^{-6} {\rm s}^{-1}$$
 (because  $d \ln \rho_0 / dz \sim H^{-1}$ )

$$\textbf{Term C} \implies \textbf{V} \cdot \textbf{U} = \frac{\partial u}{\partial x} + \frac{\partial v}{\partial y} + \frac{\partial w}{\partial z} = \left(\frac{\partial u}{\partial x} + \frac{\partial v}{\partial y}\right) \backsim 10^{-1} \frac{U}{L} \approx 10^{-6} \, \text{s}^{-1} \, \, \text{and} \, \, \frac{\partial w}{\partial z} \backsim \frac{W}{H} \approx 10^{-6} \, \text{s}^{-1}$$

$$\frac{\partial u}{\partial x} + \frac{\partial v}{\partial y} + \frac{\partial w}{\partial z} + w \frac{d}{dz} (\ln \rho_0) = 0 \quad \text{or} \quad \nabla \bullet (\rho_0 \mathbf{U}) = 0$$
 ESS227 Prof. Jin-Vi Yu

#### Meaning of the Scaled Continuity Eq.

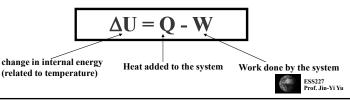


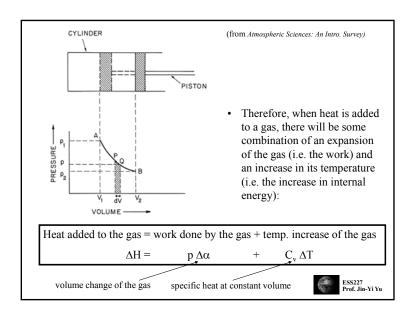
- Velocity divergence vanishes (  $\nabla \cdot \mathbf{U} = 0$  ) in an incompressible fluid.
- For purely horizontal flow, the atmosphere behaves as though it were an incompressible fluid.
- However, when there is vertical motion the compressibility associated with the height dependence of p0 must be taken into account.



# The First Law of Thermodynamics

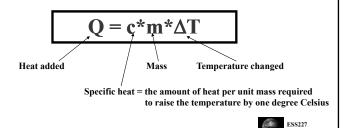
- This law states that (1) heat is a form of energy that (2) its conversion into other forms of energy is such that total energy is conserved.
- The change in the internal energy of a system is equal to the heat added to the system minus the work down by the system:





# **Heat and Temperature**

• Heat and temperature are both related to the internal kinetic energy of air molecules, and therefore can be related to each other in the following way:



#### **Apply the Energy Conservation to a Control Volume**

- The first law of thermodynamics is usually derived by considering a system in thermodynamic equilibrium, that is, a system that is initially at rest and after exchanging heat with its surroundings and doing work on the surroundings is again at rest.
- A Lagrangian control volume consisting of a specified mass of fluid may be regarded as a thermodynamic system. However, unless the fluid is at rest, it will not be in thermodynamic equilibrium. Nevertheless, the first law of thermodynamics still applies.
- The thermodynamic energy of the control volume is considered to consist of the sum of the internal energy (due to the kinetic energy of the individual molecules) and the kinetic energy due to the macroscopic motion of the fluid. The rate of change of this total thermodynamic energy is equal to the rate of diabatic heating plus the rate at which work is done on the fluid parcel by external forces.



# **Specific Heat**

**TABLE 2.1** The Specific Heat of a Substance is the Amount of Heat Required to Increase the Temperature of One Gram of the Substance 1° C

	Specific Heat			
Substance	(cal/g/°C)	(J/kg/°C)		
Water	1.0 majo nand so	4186		
Ice	0.50	2093		
Air	0.24	1005		
Sand	0.19	795		

(from Meteorology: Understanding the Atmosphere)



# **Total Thermodynamic Energy**

• If we let e designate the internal energy per unit mass, then the total thermodynamic energy contained in a Lagrangian fluid element of density  $\rho$  and volume  $\delta V$  is


$$\rho[e + (1/2)\mathbf{U} \cdot \mathbf{U}] \delta V$$



#### **External Forces**

- The external forces that act on a fluid element may be divided into surface forces, such as pressure and viscosity, and body forces, such as gravity or the Coriolis force.
- However, because the Coriolis force is perpendicular to the velocity vector, it can do no work.





# Work done by Pressure The rate at which the surrounding fluid does work on the element due to the pressure force on the two boundary surfaces in the y, z plane is given by: $(pu)_A \delta y \delta z - (pu)_B \delta y \delta z$ $(pu)_B = (pu)_A + \left[\frac{\partial}{\partial x}(pu)\right]_A \delta x + \dots$ So the net rate at which the pressure force does work due to the x component $\rightarrow [(pu)_A - (pu)_B] \delta y \delta z = -\left[\frac{\partial}{\partial x}(pu)\right]_A \delta V$ Hence, the total rate at which work is done by the pressure force is simply

#### Final Form of the Thermodynamic Eq.

$$c_v \frac{DT}{Dt} + p \frac{D\alpha}{Dt} = J$$

- After many derivations, this is the usual form of the thermodynamic energy equation.
- The second term on the left, representing the rate of working by the fluid system (per unit mass), represents a conversion between thermal and mechanical energy.
- This conversion process enables the solar heat energy to drive the motions of the atmosphere.



# **Entropy Form of Energy Eq.**

$$c_v \frac{DT}{Dt} + p \frac{D\alpha}{Dt} = J$$

 $P \alpha = RT$ Cp=Cv+R

$$c_p \frac{DT}{Dt} - \alpha \frac{Dp}{Dt} = J$$

Divided by T

$$c_p \frac{D \ln T}{Dt} - R \frac{D \ln p}{Dt} = \frac{J}{T} \equiv \frac{Ds}{Dt}$$



• The rate of change of entropy (s) per unit mass following the motion for a

thermodynamically reversible process.

· A reversible process is one in which a

changing its surroundings.

system changes its thermodynamic state and then returns to the original state without

ESS227 Prof. Jin-Yi Yu

# **Static Stability**

If potential temperature is a function of height, the atmospheric lapse rate,  $\Gamma \equiv -\partial T/\partial z$ , will differ from the adiabatic lapse rate and

$$\frac{T}{\theta} \frac{\partial \theta}{\partial z} = \Gamma_d - \Gamma$$

If  $\Gamma < \Gamma d$  so that  $\theta$  increases with height, an air parcel that undergoes an adiabatic displacement from its equilibrium level will be positively buoyant when displaced downward and negatively buoyant when displaced upward so that it will tend to return to its equilibrium level and the atmosphere is said to be statically stable or *stably stratified*.

$$d\theta_0/dz > 0$$
 statically stable,

$$d\theta_0/dz = 0$$
 statically neutral,

$$d\theta_0/dz < 0$$
 statically unstable.



ESS227 Prof. Jin-Yi Yu

# Potential Temperature $(\theta)$

For an ideal gas undergoing an *adiabatic process* (i.e., a reversible process in which no heat is exchanged with the surroundings; J=0), the first law of thermodynamics can be written in differential form as:

$$c_p D \ln T - RD \ln p = D \left( c_p \ln T - R \ln p \right) = 0$$

$$\bullet \quad \theta = T \left( p_s / p \right)^{R/c_p}$$

- Thus, every air parcel has a unique value of potential temperature, and this
  value is conserved for dry adiabatic motion.
- Because synoptic scale motions are approximately adiabatic outside regions of active precipitation, θ is a quasi-conserved quantity for such motions.
- Thus, for reversible processes, fractional potential temperature changes are indeed proportional to entropy changes.
- A parcel that conserves entropy following the motion must move along an isentropic (constant θ) surface.

# Scaling of the Thermodynamic Eq.

$$C_p \frac{dT}{dt} - \alpha \frac{dp}{dt} = J$$

$$\longrightarrow C_{p} \frac{dT}{dt} = J + \alpha \frac{\partial p}{\partial t} + \alpha (U \cdot \nabla p) + w \frac{\partial p}{\partial z}$$

$$\longrightarrow C_p \frac{dT}{dt} = J + \alpha \frac{\partial p}{\partial t} + \alpha (U \cdot \nabla p) - wg$$

$$\frac{dT}{dt} = \frac{J}{C_p} - \frac{g}{C_p} w$$

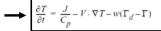
Small terms; neglected after scaling

$$\qquad \qquad \frac{\partial T}{\partial t} = \frac{J}{C_p} - \frac{g}{C_p} w - U \cdot \nabla T - w \frac{\partial T}{\partial z}$$

 $\Gamma$ = - $\theta$ T/  $\theta$ z = lapse rate  $\Gamma_d$ = - $g/c_p$  = dry lapse rate

$$\frac{\partial T}{\partial t} = \frac{J}{C_p} - V \cdot \nabla T - w \left( \frac{g}{C_p} + \frac{\partial T}{\partial z} \right)$$

\_\_\_\_





#### **Pressure Gradients**

- · Pressure Gradients
  - The pressure gradient force initiates movement of atmospheric mass, wind, from areas of higher to areas of lower pressure
- · Horizontal Pressure Gradients
  - Typically only small gradients exist across large spatial scales (1mb/100km)
  - Smaller scale weather features, such as hurricanes and tornadoes, display larger pressure gradients across small areas (1mb/6km)
- Vertical Pressure Gradients
  - Average vertical pressure gradients are usually greater than extreme examples of horizontal pressure gradients as pressure always decreases with altitude (1mb/10m)



# July July 1006 1010

# **Temperature Tendency Equation**

$$\frac{\partial T}{\partial t} = \frac{J}{C_p} - V \cdot \nabla T - w(\Gamma_d - \Gamma)$$

Term A Term B

Term C

- Term A: Diabatic Heating
- Term B: Horizontal Advection
- Term C: Adiabatic Effects (heating/cooling due to vertical motion in a stable/unstable atmosphere)



# **Primitive Equations**

- The scaling analyses results in a set of approximate equations that describe the conservation of momentum, mass, and energy for the atmosphere.
- These sets of equations are called the primitive equations, which are very close to the original equations are used for numerical weather prediction.
- The primitive equations does not describe the moist process and are for a dry atmosphere.



# **Primitive Equations**

$$\frac{du}{dt} - fv = -\frac{\partial \Phi}{\partial x}$$
 (1) zonal momentum equation

$$\frac{dv}{dt} + fu = -\frac{\partial \Phi}{\partial y}$$
 (2) meridional momentum equation

$$\frac{dp}{dz} = -\rho g {(3) hydrostatic equation}$$

$$\frac{\partial u}{\partial x} + \frac{\partial v}{\partial y} + \frac{\partial \omega}{\partial p} = 0 \quad \text{(4) continuity equation}$$

$$c_{p} \frac{dT}{dt} - \alpha \frac{dp}{dt} = Q$$
 (5) thermodynamic energy equation

$$p = \rho RT$$

(6) equation of state

